Improving the Quality of Court Information

ACAP Systems Conference Little Rock October 31, 2014

Richard Schauffler
National Center for State Courts



Without data, you're just another person with an opinion

AOP Research

ADMINISTRATIVE OFFICE of PENNSYLVANIA COURTS

Lift Fulton from mire

Atlanta Journal Constitution

Put someone in charge of the courts . . . no one actually running the place ...

The courts better themselves

Boston Globe

Lawmakers would be wise to give the courts the power to complete their campaign for excellence.

What is Data Quality?

Available

Right-sized

Complete

Believable

Consistent

Accurate

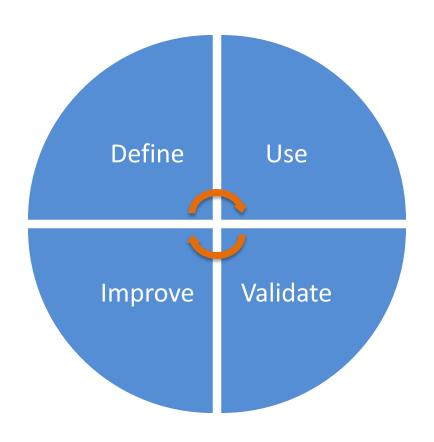
Interpretable

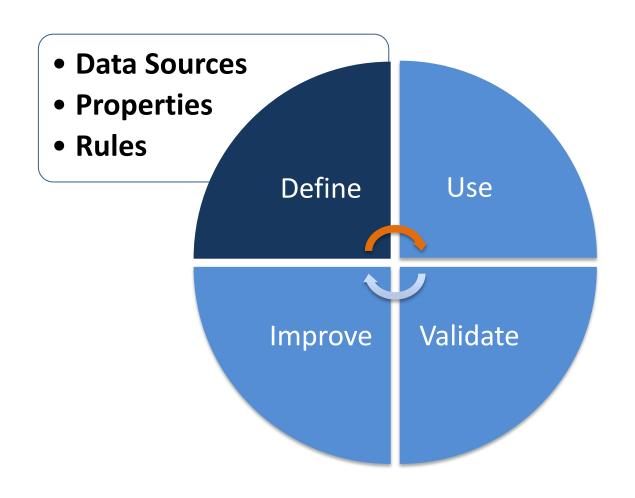
Relevant

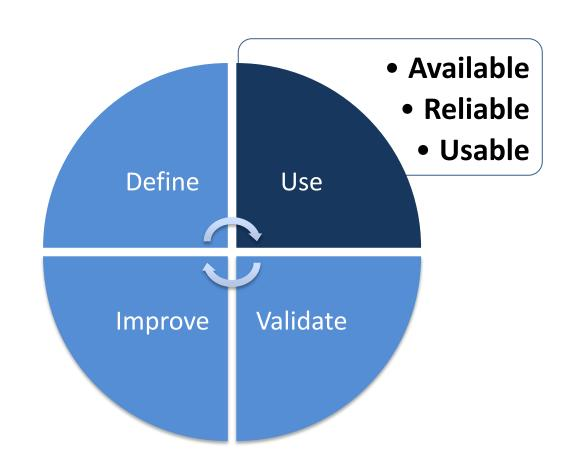
Secure

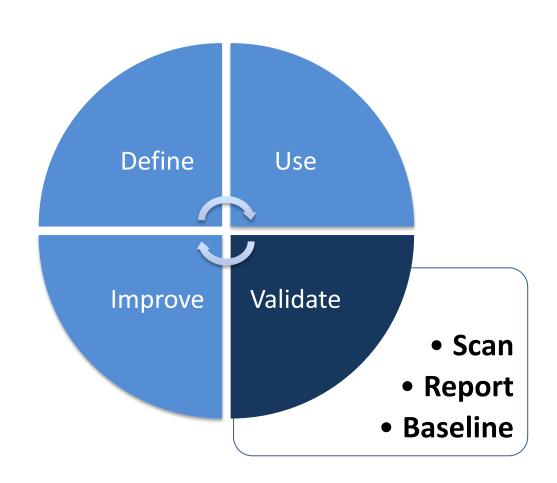
Timely

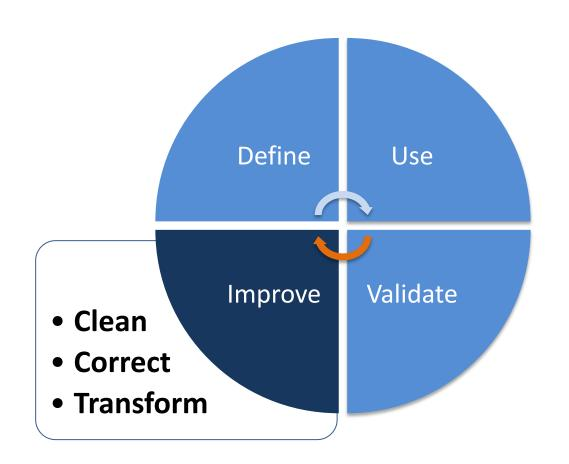
How Do You Get It?

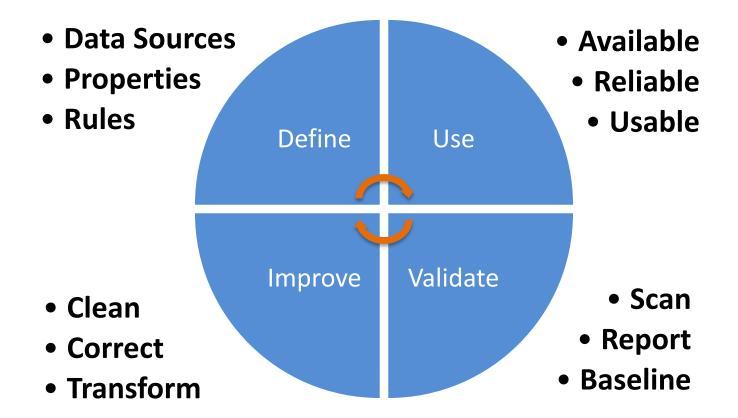








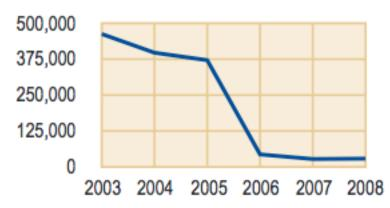






The Campaign Strategy





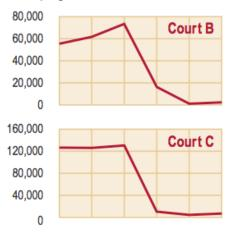
- There were more than 460,000 instances of suspect data when this report was first compiled in 2003.
- It took two years of reporting and analysis to convince the courts of the need to manage data quality.

Suspect Data in 4 Selected Courts

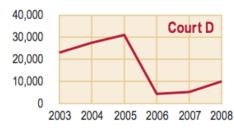
Court A immediately recognized the need for data quality management.



Court B and **Court C** began data quality management efforts in the second year of the program.



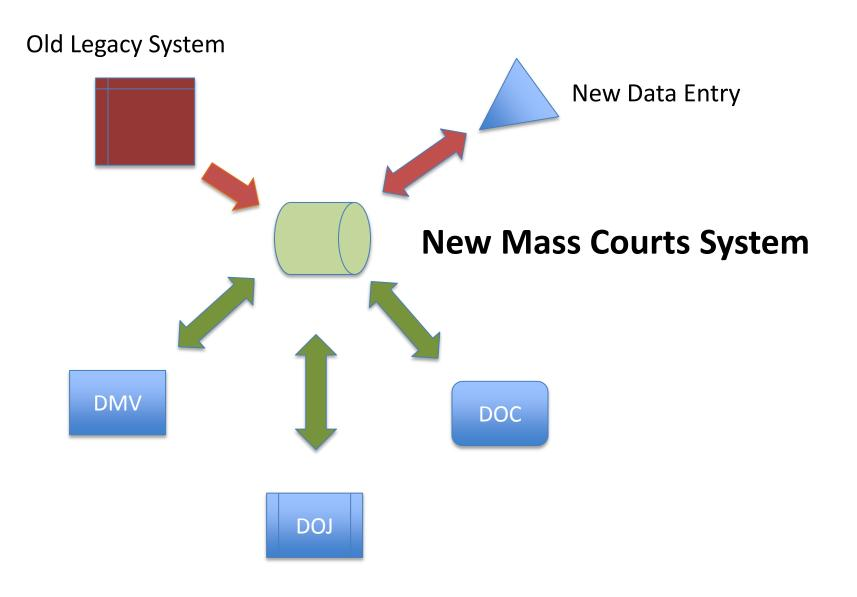
Court D corrected most of its case records with suspect data, but still does not monitor and manage data quality consistently.



Fix

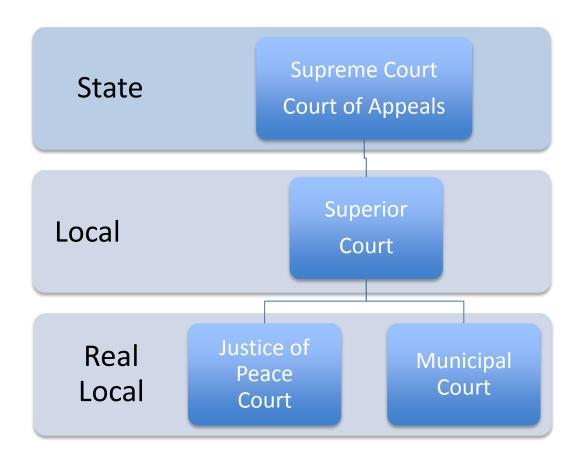
Stall

Pretend

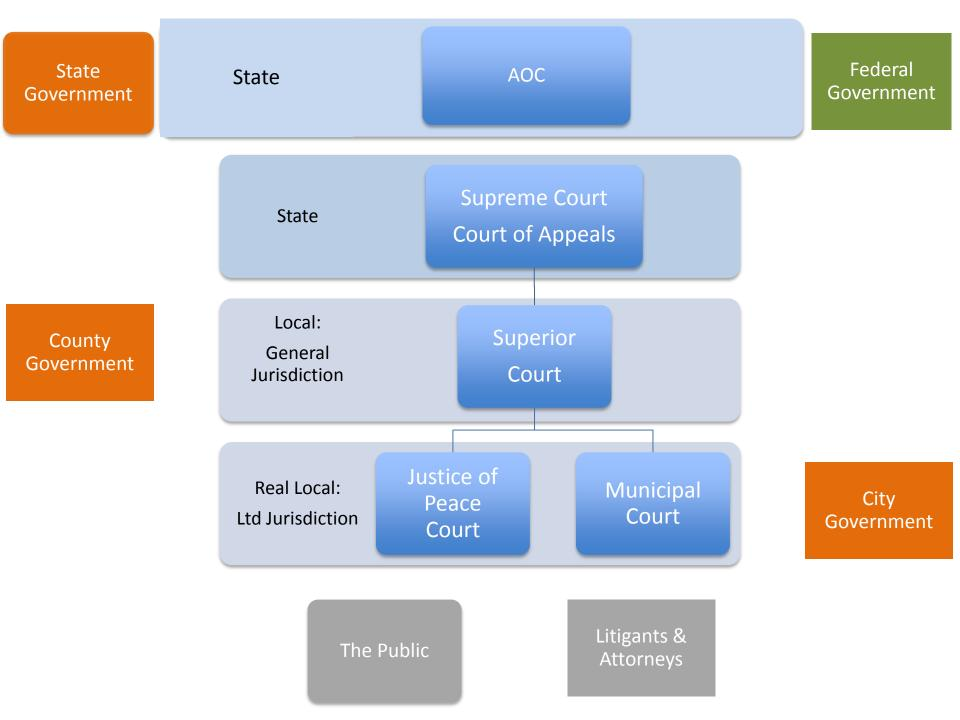


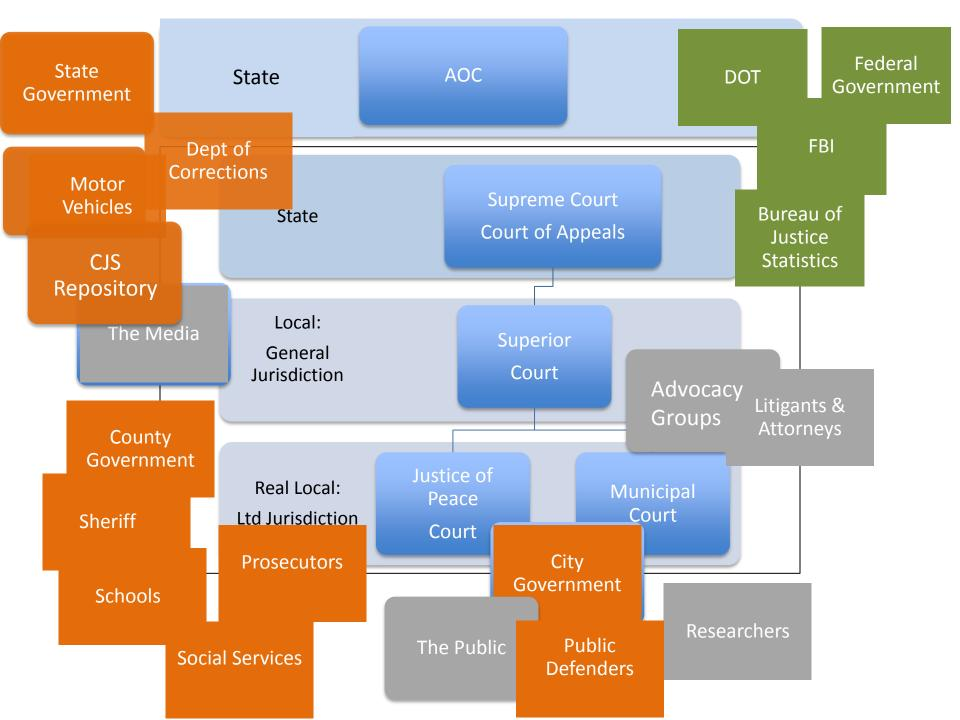
The Workflow Strategy

Who Cares?



State





Surviving the Economic Tsunami in State Courts:

How Fresh Ideas, New Solutions and Inter-branch Cooperation Are Replacing "Business as Usual"

Can We Do Better?

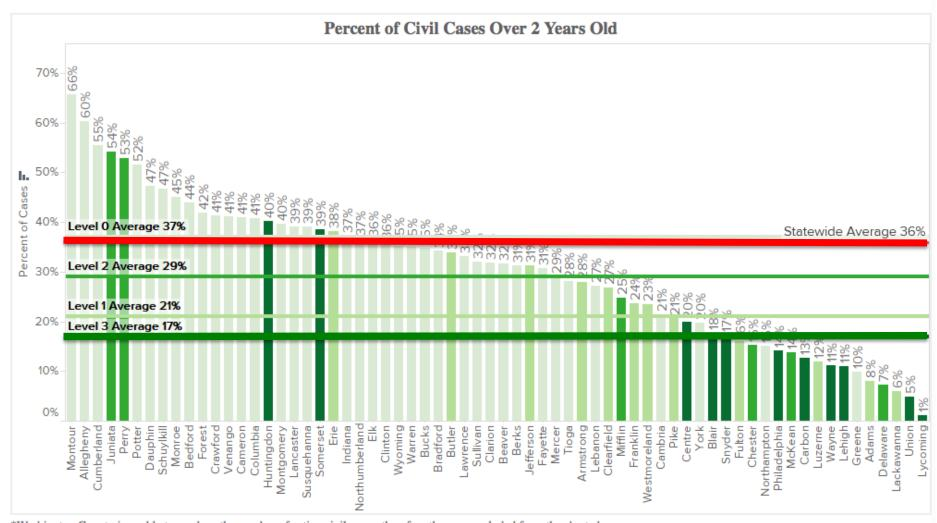


2014 Civil Inventory Project



LegendHover over legend to see definitions





^{*}Washington County is unable to produce the number of active civil cases, therefore they are excluded from the chart above.

Daily Caseflow Management



Utah State Courts - Court Performance Measures

Performance Measure Reports

Access and Fairness

Effective Use of Jurors

Clearance Rate

District Court | Juvenile Court | Justice Court | Supreme Court | Court of Appeals

Time to Disposition

District Court | Juvenile Court | Justice Court | Supreme Court | Court of Appeals

Age of Pending Cases

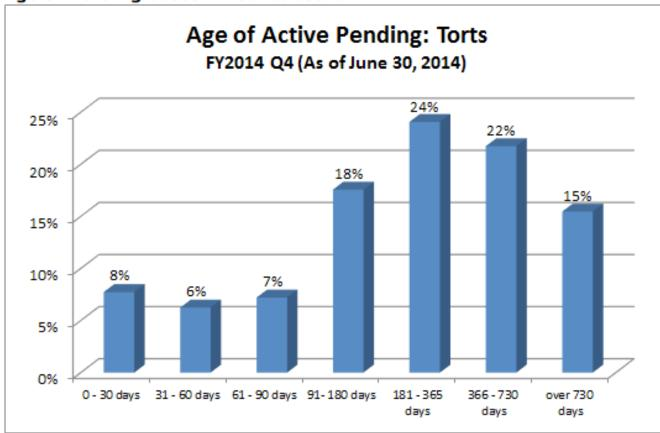
District Court | Justice Court

Restitution, Fines, and Fees

District Court | Juvenile Court

Court Employee Satisfaction





Jury Management Data

STATEWIDE					
JURY SELECTION PROCESS	FY 2009	FY2010	FY2011	FY2012	FY2013
SERVED ON JURY	3,117	2,711	3,111	3,188	3,959
REPORTED FOR SERVICE	13,184	13,266	12,701	12,866	13,495
FAILED TO APPEAR	376	370	1,115	1,297	1,497
TOLD NOT TO REPORT	29,666	32,404	33,609	31,558	31,828
SUMMONED	43,226	46,040	47,425	45,721	46,820
ELIGIBLE	57,069	57,837	61,201	60,573	65,450
NOT ELIGIBLE	92,068	88,120	100,624	100,033	92,307
SELECTED FROM JURY POOL	149,137	145,957	161,825	160,606	157,757
REASONS NOT ELIGIBLE					
BAD ADDRESS	40,576	39,999	39,447	36,923	30,962
BAD ADDRESS FIX	45,973	32,774	28,732	27,721	44,514
DUPLICATE	6	6	17	3	12
DECEASED	554	633	642	715	824
DISQUALIFIED	0	0	0	0	0
EXCUSED HARDSHIP/NECESSITY-TEMPORARY	3,115	3,451	3,500	3,197	4,918
EXCUSED HARDSHIP/NECESSITY-PERMANENT	5,377	5,347	4,852	4,662	5,733
FELONY	2,772	2,218	2,394	2,239	2,070
MOVED OUT OF STATE	4,004	3,646	4,093	6,142	18,110

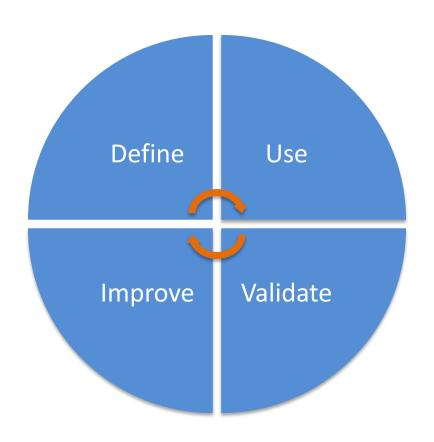




Crash programs fail because they are based on theory that, with nine women pregnant, you can get a baby in one month.

--Wernher Von Braun





Thank You

www.courtstatistics.org

www.courtools.org



Narrative:

- 1) What is data quality
 - 1) -dimensions of it
- 2) how do you get it
 - 1) Working the 4 quadrants
 - 2) Examining the data in detail
 - 1) examples
- 3) how do you keep it
 - 1) Training/use/audits
- 4) Why does it matter?
 - 1) Budget
 - 2) Policy
 - 3) Management